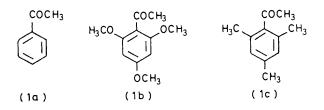
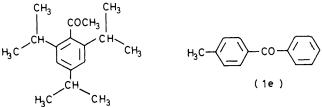
Reductive Coupling of Aromatic Ketones by Low-valent Titanium Salts

By Francesco A. Bottino, Paolo Finocchiaro,* Emanuela Libertini, Antonino Reale, and Antonino Recca, Faculty of Engineering of the University, Viale A. Doria 6, 95125 Catania, Italy

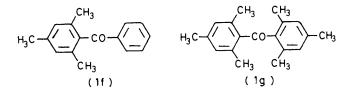
Reaction of sterically congested aromatic ketones with the McMurry reagent $(4TiCl_a,LiAlH_4)$ in tetrahydrofuran yields is not only the olefins (*E*- and *Z*-isomers), but also the corresponding ethanes and some other products. We have studied the minor or non-normal products of this reaction.

MCMURRY reductive coupling ¹ of aldehydes and ketones by low-valent titanium salts has so far been used for the syntheses of new ²⁻⁶ or highly sterically congested ⁷ olefins. However, little attention has been devoted to the coupling reactions of sterically congested aromatic ketones and to the minor or non-normal products of this reaction. Therefore, we have studied the behaviour of the aromatic ketones (1a—g) with the above reagents in order to ascertain the role played by steric and electronic









effects in this coupling reaction and to elucidate its stereoselectivity with the assumption that the olefins (2a-g) generated exist in two diastereoisomeric forms (E and Z).

EXPERIMENTAL

Instrumentation.—¹H N.m.r. spectra were recorded on a Bruker WP-80FT spectrometer equipped with variable temperature accessories. Temperatures are considered to be accurate to ± 1 °C. Saturation of the n.m.r. signals was avoided. N.m.r. samples were *ca.* 2% w/v solution containing tetramethylsilane as internal standard.

Mass spectra were obtained on an LKB-9000S high resolution mass spectrometer with an ionizing voltage of 70 eV.

G.l.c. analyses were performed on a Dani 3600 Instrument using a 2 m column filled with 3% SP 2100 on Supelcoport 800—100 mesh.

Ketones (1b—g) were obtained by Friedel-Crafts reactions according to procedures already reported ⁸ and their physical characteristics were found to be identical with those given. Acetophenone was a high purity commercial sample (C. Erba) purified by distillation.

2',4',6'-Trimethoxyacetophenone (lb). This had δ (CDCl₃; 25 °C) 2.40 (3 H, s, CH₃), 3.70 (6 H, s, OCH₃), 3.80 (3 H, s, OCH₃), and 6.10 (2 H, s, ArH).

2',4',6'-Trimethylacetophenone (lc). This had δ (CDCl₃; 25 °C) 2.19 (6 H, s, CH₃), 2.24 (3 H, s, CH₃), 2.42 (3 H, s, CH₃), and 6.77 (2 H, s, ArH).

2',4',6'-Tri-isopropylacetophenone (ld). This had δ (CD-Cl₃; 25 °C) 1.26 (18 H, d, ³J_{H,H} 6.5 Hz, CHCH₃), 2.50 (3 H, s, CH₃), 2.80 (3 H, m, CHCH₃), and 7.00 (2 H, s, ArH).

p-Methylbenzophenone (1e). This had δ (CDCl₃; 25 °C) 2.40 (3 H, s, CH₃), 7.28 (2 H, d of AA'BB' system, ${}^{3}J_{AB} 8$ Hz, ArH), 7.54 (3 H, m, ArH), 7.73 (2 H, d, of AA'BB' system, ${}^{3}J_{AB} 8$ Hz, ArH), and 7.75 (2 H, m, ArH).

2,4,6-Trimethylbenzophenone (1f). This had δ (CDCl₃; 25 °C) 2.08 (6 H, s, CH₃), 2.33 (3 H, s, CH₃), 6.88 (2 H, s, ArH), 7.48 (3 H, m, ArH), and 7.76 (2 H, m, ArH).

Dimesitylketone (1g). This had δ (CDCl₃; 25 °C) 2.15 (6 H, s, CH₃), 2.32 (3 H, s, CH₃), and 6.88 (2 H, s, ArH).

Typical Procedure for the Reductive Coupling of Ketones (1a-g).—The McMurry reagent $(4TiCl_3-LiAlH_4)$ (Ventron Alfa Division) (13.0 g, 0.02 mol) was added to dry tetrahydrofuran (THF) under nitrogen and the resulting slurry was maintained at the reflux temperature for 30 min. After cooling, a solution of an equimolar amount of ketone in THF was then added and the mixture was refluxed for 8 h. After cooling, light petroleum was added, the mixture filtered off, and the solvent removed under reduced pressure. The mixture of products was analysed by g.l.c. and ¹H n.m.r. spectroscopy in order to estimate the yields of products. Separation by column chromatography (SiO₂; n-heptane or light petroleum—ethyl ether) or by fractional recrystallizations afforded the compounds listed here and in Table 1.

Variation in the reaction times does not produce substantial changes in the nature or percentage of the products obtained, as demonstrated by different reaction batches.

Reductive coupling of acetophenone (1a). The crude product (70%) was separated by column chromatography (SiO₂; n-hexane) yielding (Z)- and (E)-2,3-diphenylbut-2ene. (E)-2,3-Diphenylbut-2-ene (2a) was a solid, m.p. 98—100 °C, δ (CDCl₃; 25 °C) 1.88 (3 H, s, CH₃) and 7.30 (5 H, s, ArH). (Z)-2,3-Diphenylbut-2-ene (2a) had δ (CDCl₃; 25 °C) 2.23 (3 H, s, CH₃) and 7.02 (5 H, s, ArH). The assignment of the signals to the two diastereoisomers was made according to Light and Zeiss.⁹ McMurry,¹ for the coupling reaction of ketone (1a) with TiCl_a and lithium, obtained a 1:9 E: Z ratio for the corresponding olefins.

Reductive coupling of 2', 4', 6'-trimethoxyacetophenone (1b). The crude product (45%) was separated by column chromatography (SiO₂; light petroleum-Et₂O 70:30) yielding (Z)- and (E)-2,3-bis-(2,4,6-trimethoxyphenyl)but-2-ene and meso- and racemic 2,3-bis-(2,4,6-trimethoxyphenyl)butane. (E)-2,3-bis-(2,4,6-trimethoxyphenyl)but-2-ene (2b) was a solid, m.p. 205-206 °C (Found: C, 67.7; H, 7.4. C₂₂H₂₈O₆

mesitylbutane (3c) formed crystals, m.p. 142 °C (lit., ¹⁰ 140 °C), § (CDCl₃; 25 °C) 1.03 (3 H, d, ³J_{H,H} 6.8 Hz, CH₃CH), 2.25 (3 H, s, CH₃), 2.40 (3 H, s, CH₃), 2.54 (3 H, s, CH₃), 3.87 (1 H, q, ${}^{3}J_{\text{H,H}}$ 6.8 Hz, CH), and 6.85 (2 H, s, ArH), m/e 294 (M^{+*}). Racemic 2,3-dimesitylbutane (3c) was an oil (Found: C, 89.5; H, 10.45. Calc. for $C_{22}H_{30}$: C, 89.75; H, 10.25%), & (CDCl₃; 25 °C) 1.42 (3 H, d, ³J_{H,H} 7.00 Hz, CH₃CH), 1.70 (3 H, s, CH₃), 2.14 (3 H, s, CH₃), 2.45 (3 H, s, CH₃), 3.60 (1 H, m, CH), and 6.72 (2 H, s,

TABLE 1

Products isolated from condensation reaction of aromatic ketones (la-g) with 4TiCl_a-LiAlH₄ in THF solution

	Olefin		Ethane	meso :	Methane					
Ketone	(yield %)	E: Z	(yield %)	racemic	(yield %)	Others (yield %)				
(la)	(2a) (70)	1:4.5								
(1b)	(2b) (42)	1:1.8				Polymeric tars (55)				
(1c) (1d)	(2c) (22.5)	1:1.2	(3c) (41.5)	1:1.1	(4c) (3)	2,4,6-Trimethylstyrene (3), polymeric tars (30)				
(1d)			(3d) (17.5)	1:1	(4d) (8.2)	2,4,6-Tri-isopropylstyrene (9.3), polymeric tars (65)				
(le)	(2e) (70)	1:1				Polymeric tars (30)				
(1f)	(2f) (18)	1:0.45	(3f) (42)	1:0.8 ª		Polymeric tars (40)				
(1f) (1g)					(4g) (57)	Unreacted ketone (43)				
Assignment can be reversed										

Assignment can be reversed.

requires C, 68.0; H, 7.25%), & (CDCl₃; 25 °C) 1.64 (3 H, s, ethylenic CH₃), 3.82 (9 H, s, OCH₃), and 6.20 (2 H, s, ArH); δ (C₆D₆; 25 °C) 2.13 (3 H, s, ethylenic CH₃), 3.45 (3 H, s, OCH₃), 3.52 (6 H, s, OCH₃), and 6.28 (2 H, s, ArH). Thus, the aromatic solvent resolves the accidental isochrony of the diastereoisotopic o- and pmethoxy-groups. Furthermore the ethylenic methyl group shows a dramatic downfield shift in C₆D₆ indicating the formation of an oriented molecular complex with the aromatic solvent.

(Z)-2,3-Bis-(2,4,6-trimethoxyphenyl)but-2-ene (2b) was a solid, m.p. 230 °C (Found: C, 67.85; H, 7.2%), δ (CDCl₃; 25 °C) 2.08 (3 H, s, ethylenic CH₃), 3.60 (6 H, s, OCH₃), 3.72 (3 H, s, OCH₈), and 5.90 (2 H, s, ArH); δ (C₆D₆; 25 °C) 2.32 (3 H, s, ethylenic CH₃), 3.30 (3 H, s, OCH₃), 3.36 (6 H, s, OCH₃), and 5.99 (2 H, s, ArH). Assignments of these resonances to the Z- and E-isomers were made on the basis of inspection of molecular models which reveals that the methyl group attached to the double bond lies in the shielding region of the phenyl ring in the E-isomer, and in analogy with the chemical shifts of the known ⁹ cis- and trans-isomers of 2,3-diphenylbut-2-ene (§ 2.23 and 1.88, respectively).

Reductive coupling of 2',4',6'-trimethylacetophenone (1c). The crude product (70%) was separated by column chromatography (SiO₂; light petroleum-diethyl ether 85:15) yielding the olefins (2c) (E and Z), the ethanes (3c) (meso and racemic), ethylmesitylene (4c), and 2,4,6-trimethylstyrene (5c) (Table 1). (E)-2,3-Dimesitylbut-2-ene (2c) was a solid, m.p. 165 °C (Found: C, 90.45; H, 9.55. C₂₂H₂₈ requires C, 90.35; H, 9.65%), δ (CDCl₃; 25 °C) 1.55 (3 H, s, ethylenic CH₃), 2.29 (9 H, s, CH₃), and 6.89 (2 H, s, ArH); δ (C₆D₆; 25 °C) 1.61 (3 H, s, ethylenic CH₃), 2.21 (3 H, s, CH₃), 2.30 (6 H, s, CH₃), and 6.87 (2 H, s, ArH), m/e 292 (M^{+*}) . (Z)-2,3-Dimesitylbut-2-ene (2c) was an oil (Found: C, 90.7; H, 9.35%), δ (CDCl₃; 25 °C) 2.21 (6 H, s, CH_{3}), 2.27 (3 H, s, CH_{3}), 2.44 (3 H, s, ethylenic CH_{3}), and 6.83 (2 H, s, ArH), m/e 292 (M^{+*}). Assignment of the Z- and E-isomers was made on the basis of inspection of molecular models which reveals that the methyl group attached to the ethylenic bond lies below the shielding region of the mesityl ring in the E-isomer, and by analogy with the chemical shifts of the known 9 cis- and trans-isomers of 2,3-diphenylbut-2-ene (§ 2.23 and 1.88, respectively). meso-2,3-DiArH), m/e 294 $(M^{+\bullet})$. Assignment of resonances to the racemic and meso-ethanes was by analogy with the chemical shifts reported for the nor-methyl analogues.¹¹

2-Ethylmesitylene (4c) was obtained by column chromatography together with 2,4,6-trimethylstyrene in a 1:1mixture. It was characterized by g.l.c. analysis ¹⁰ and ¹H n.m.r. spectroscopy, & (CDCl₃; 25 °C) 1.08 (3 H, t, ³J_{H.H} 7.25 Hz, CH₃), 2.22 (3 H, s, CH₃), 2.27 (6 H, s, CH₃), 2.56 (2 H, q, ${}^{3}J_{H,H}$ 7.25 Hz, CH₂), and 6.84 (2 H, s, ArH).

2,4,6-Trimethylstyrene (5c) was an oil, & (CDCl₃; 25 °C) 2.22 (3 H, s, CH₃), 2.27 (6 H, s, CH₃), 5.21 (1 H, q of an ABC system, ${}^{2}J_{H,H}$ 2.2, ${}^{3}J_{H,H}$ 17.8 Hz, CH₂), 5.47 (1 H, q of an ABC system, ${}^{2}J_{H,H} 2.2$, ${}^{3}J_{H,H} 11.6 Hz$, CH_{2}) 6.66 (1 H, q of an ABC system, ${}^{3}J_{H,H} 17.8$, ${}^{3}J_{H,H} 11.6 Hz$, CH), and 6.82 (2 H, s, ArH). These values are in agreement with those reported.¹²

Recently Lenoir and Lemmen^{7b} studied the coupling reaction of ketone (1c) with Ti^{II} and Ti⁰ but, at variance with our results, they reported the isolation of only ethylmesitylene in 51 and 85% yield, respectively.

Reductive coupling of 2',4',6'-tri-isopropylacetophenone (1d). The crude product (35%) was obtained as a 1 : 1 mixture of an oil and a solid. The oil was decanted off and distilled yielding 8.2% 1-ethyl-2,4,6-tri-isopropylbenzene (4d) and 9.3% 2,4,6-tri-isopropylstyrene (5d); the solid (17.5%) was crystallized from benzene yielding meso- and racemic 2,3-bis-(2,4,6-tri-isopropylphenyl)butane (3d). 1-Ethyl-2,4,6-tri-isopropylbenzene (4d) was a pale yellow oil (Found: C, 88.0; H, 12.05. C₁₇H₂₈ requires C, 87.85; H, 12.15%), δ (CDCl₃; 25 °C) 1.18 (6 H, d, ${}^{3}J_{H,H}$ 6.5 Hz, CHCH₃), 1.24 (15 H, d, ${}^{3}J_{H,H}$ 6.5 Hz, CHCH₃ + CH₂CH₃), 2.5— 3.2 (5 H, m, $CH_2 + CHCH_3$), and 6.98 (2 H, s, ArH), m/e232 (M^{+*}) . 2,4,6-Tri-isopropylstyrene (5d) was a pale yellow oil (Found: C, 88.75; H, 11.2. C₁₇H₂₆ requires C, 88.6; H, 11.35%), δ (CDCl₃; 25 °C) 1.18 (6 H, d, ${}^{3}J_{H,H}$ 6.5 Hz, CHCH₃), 1.24 (12 H, d, ${}^{3}J_{H,H}$ 6.5 Hz, CHCH₃), 2.5-3.2 (3 H, m, CHCH₃), 5.16 (1 H, q of an ABC system, $^2J_{\rm H,H}$ 2.5 and $^3J_{\rm H,H}$ 17.8 Hz, CH₂), 5.49 (1 H, q of an ABC system, ²J_{H,H} 2.5, ³J_{H,H} 11.2 Hz, CH₂), 6.79 (1 H, q of an ABC system, ${}^{3}J_{\rm H,H}$ 17.8, 11.2 Hz, CH), and 7.00 (2 H, s, ArH), $m/e \ 230 \ (M^{+\bullet})$.

meso- and racemic 2,3-bis-(2,4,6-tri-isopropylphenyl)butanes (3d). Separation of the two diastereoisomers was not accomplished. The mixture showed m.p. 215 °C; δ (CDCl₃) 1.05—1.55 (21 H, CHCH₃), 2.80 (1 H, m, CHCH₃), 3.50 (2 H, m, CHCH₃), 3.94br (1 H, m, CH), and 7.02 (2 H, s, ArH), *m/e* 462 (*M*⁺⁺), 461 (*M* - 1⁺), 432 (*m*^{*}), 446 (*M* - 1 - 15⁺), 417 (*M* - 45⁺), and 231 (*M*/2⁺).

Reductive coupling of p-methylbenzophenone (1e). The product (70%), m.p. 120 °C, was found to be a 1 : 1 mixture of *E*- and *Z*-olefins. All attempts to separate the isomers failed. The ¹H n.m.r. spectrum of a 1 : 1 unseparated mixture of the *Z*- and *E*-olefins featured separated signals for the tolyl methyl groups at δ (CDCl₃; 25 °C) 2.23 and 2.24. In the aromatic region there were resonances at δ 6.89 (4 H, s, ArH), 6.91 (4 H, s, ArH), 7.03 (5 H, s, Ph), and 7.06 (5 H, s, Ph), *m/e* 360 (*M*⁺⁺).

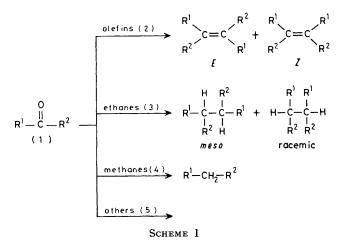
Reductive coupling of 2,4,6-trimethylbenzophenone (1f). The crude product (60%) was extracted with n-hexane and the soluble fraction was separated by column chromatography (SiO₂; n-hexane) yielding a mixture of (Z)- and (E)-1,2-diphenyl-1,2-dimesitylethylene, m.p. 148-150 °C, and one of two diastereoisomers of 1,2-diphenyl-1,2-dimesitylethane, m.p. 198-200 °C. Another part of the product was fractionally recrystallized from benzene yielding the other diastereoisomeric ethane, m.p. 186 °C. The yields of the products are reported in Table 1. (Z)- and (E)-1,2-Diphenyl-1,2-dimesitylethylene (2f) had & (CDCl₃; 25 °C) 2.12 (6 H, s, CH₃), 2.25 (3 H, s, CH₃), 6.77 (2 H, s, ArH), and 7.00 (5 H, m, ArH) for one isomer, δ (CDCl₃; 25 °C) 2.06 (6 H, s, CH₃), 2.16 (3 H, s, CH₃), 6.64 (2 H, s, ArH), and 7.00 (5 H, m, ArH) for the other, m/e 416 (M^{+*}) , 279 $[M - (60 + 77)^+]$, and, $178 [M - (119 + 119)^{+*}]$. 1,2-Diphenyl-1,2-dimesitylethane (3f) (one diastereoisomer), m.p. 184 °C, had & (CDCl₃; 25 °C) 2.07 (3 H, s, CH₃), 2.12 (3 H, s, CH₃), 2.23 (3 H, s, CH₃), 5.48 (1 H, s, CH), 6.58 (2 H, s, ArH), and 7.05 (5 H, m, ArH), m/e 418 (M^{+*}), 403 ($M - 15^+$), 388 $(M - 30^{+})$, 373 $(M - 45^{+})$, and 209 $(M/2^{+})$. 1,2-Diphenyl-1,2-dimesitylethane (3f) (other diastereoisomer), m.p. 198-200 °C, had & (CDCl₃; 25 °C) 2.10 (3 H, s, CH₂), 2.21 (3 H, s, CH₃), 2.31 (3 H, s, CH₃), 5.48 (1 H, s, CH), 6.73 (2 H, s, ArH), and 6.95 (5 H, m, ArH), δ (C₆D₆; 25 °C) 1.94 (3 H, s, CH₃), 2.13 (3 H, s, CH₃), 2.29 (3 H, s, CH₃), 5.67 (1 H, s, CH), 6.55 (2 H, s, ArH), and 7.17 (5 H, m, ArH), m/e 418 (M^{+*}), 403 $(M - 15^+)$, 388 $(M - 30^{+*})$, 373 $(M - 45^+)$, and 209 $(M/2^+).$

Reductive coupling of dimesityl ketone (1g). The product was purified by column chromatography (SiO₂; n-heptane) yielding 43% unchanged ketone and 57% dimesitylmethane (4g), whose physical and spectral characteristics were found to be coincident with those already reported.¹³ This result is in harmony with that recently found by Lenoir and Lemmen for the coupling of ketone (1g) with TiCl₃ and potassium in THF solution.⁷⁶

RESULTS AND DISCUSSION

The compounds isolated from the coupling reaction of aromatic ketones (la—g) with the McMurry reagent in THF at reflux temperature (independent of reaction time) are listed in Table 1. The products obtained clearly indicate that the McMurry reaction occurs with these ketones, but, in contrast to less hindered carbonyl compounds, the yield of olefins decreases upon increasing the steric congestion around the carbonyl group.

In the olefins formed from the diaryl ketones the E: Zratio is 1:1 for ketone (1e) as expected from the remote position of the p-methyl group, whereas it is 1:0.45 for (1f) in agreement with the fact that the two bulky mesityl groups prefer to reside in the *trans*-position. Acetophenone (1a) yields preferentially the Z-olefin, but on increasing the size of the aromatic ring, the relative amount of Z-isomer dramatically decreases, indicating that the E-isomer has a much lower degree of steric congestion.

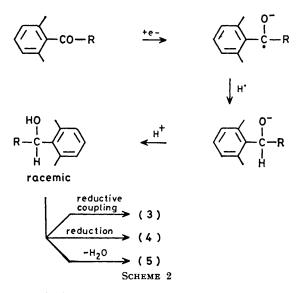


For the *ortho*-substituted arylmethyl and diaryl ketones, 2,3-diarylbutanes or 1,1,2,2-tetra-arylethanes are formed in sizable amounts with respect to the olefin derivatives, and the yield of such alkanes increases upon increasing the steric congestion around the carbonyl group. This can be ascribed to a tendency by the molecule to release the steric compression by elongation of its central C-C bond, through hydrogenation or *via* reduction of the congested ketone to the corresponding carbinol and subsequent coupling to give the corresponding alkane. In fact the isolation of methanes (4) and vinylic derivatives (5) (Scheme 1), whose amount increases upon increasing the congestion around the carbonyl group, suggests that the mechanism of the reaction is more complex than previously proposed.¹

The ratio of *meso* to racemic isomers for the isolated ethanes (3) is *ca.* 1:1 in all the compounds investigated, suggesting that the reaction is not stereoselective at all.

Thus, these data favour the 'non-concerted A_2 pathway' postulated by McMurry *et al.*,¹ whereas the formation of the ethane derivatives (3) and of compounds (4) and (5) indicates that the reductive reaction (without coupling) probably yields racemic 1-mesitylethanol, which in turn undergoes a reductive coupling reaction to yield the ethanes (3) by analogy with the reaction of CrCl₂ with carbinols.^{14,15} Subsequent reactions of 1-mesitylethanol could yield 1-ethyl-2,4,6-trimethylbenzene by reduction and 2,4,6-trimethylstyrene by dehydration (Scheme 2).

A variable-temperature ¹H n.m.r. stereochemical study was also carried out on (2c), (3c), and (3f). Both E- and Z-olefins (2c) show a single peak for the mesityl omethyl groups indicating that these compounds assume a time-averaged conformation in which the mesityl ring



is perpendicular to the CH₃-C=C-CH₃ plane (point group symmetry C_{2h} , E-isomer; C_{2v} , Z-isomer).

On the other hand meso- and racemic (3c), by virtue of the ethane torsion angle and of the orientational ability of the mesityl ring can assume, in principle, a variety of different conformations. However, Mislow and his

J.C.S. Perkin II

for 1,2-dimesityl-1,2-bis-(2,4,6-trimethoxyphenyl)ethane, which corresponds to (3f), racemic (3f) should exist as four conformational isomers (two racemic pairs) which should display two unequally intense sets of signals, each consisting of three singlets of equal intensity, two for the ortho- and one for the para-methyl groups. On the other hand meso-(3f) can exist as only one conform. ational pair which should feature six signals of equal intensity in the methyl region, when interconversion between the two enantiomers is slow on the n.m.r. time-scale. Unfortunately, low-temperature ¹H n.m.r. spectra (CDCl₃-CS₂ at -90; chlorobenzene at -40 °C) of the two diastereoisomers of (3f) failed to show additional splitting of the methyl signals and thus the assignment was not made.

However, at ambient temperature both diastereoisomers of (3f) display in the methyl region of the ¹H n.m.r. spectrum three equally intense signals, due to residual diastereotopism.15

Coalescence of the two signals at 8 2.12 and 2.22 (chlorobenzene) occurs at 58 °C for the isomer with m.p. 184 °C from which ΔG^*_{58} 17.2 kcal mol⁻¹ was calculated.¹⁷ For the other isomer with m.p. 198-200 °C the two signals at § 2.10 and 2.31 (chlorobenzene) coalesce at 75 °C with an associated 17 ΔG^*_{75} of 18.0 kcal mol⁻¹.

TABLE 2 Products isolated from the condensation reaction of ketones (lc and f) with Li-TiCl_a in THF solution

Ketone (1c) (1f)	Olefin (yield %) (2c) (22.2) (2f) (24.4)	E : Z 1 : 1.02 a	Ethane (yield %) (3c) (47.8) (3f) (8.0)	<i>meso</i> : racemic 1:1.02 <i>a</i>	Methane (yield %) (4c) (3) (4f) (29.3)	Others (yield %) 2,4,6-Trimethylstyrene (3), polymeric tars (24) Polymeric tars (38.3)					
"Not separated.											

co-workers ¹⁶ pointed out, on the basis of empirical force field calculations and n.m.r. spectroscopy, that both racemic and meso-2,3-dixylylbutane [the demethyl analogues of (3c)] exist in the anti-conformation with C_i (meso) and C_2 (racemic) point group symmetry.

These results are in agreement with the ¹H n.m.r. spectra of compounds (3c) at room temperature, which show two equally intense singlets for the ortho-methyl groups in both derivatives (see Experimental section). Coalescence of the signals at δ 2.36 and 2.50 (in odichlorobenzene solution) occurs at 171 °C for meso-(3c), with an associated energy ΔG^* of 23.5 kcal mol⁻¹,⁺ whereas for racemic (3c) coalescence of the signals at δ 1.71 and 2.40 (in o-dichlorobenzene) is observed at 104 °C with an associated 17 ΔG^* of 18.6 kcal mol⁻¹.*

The two diastereoisomers (*i.e.* the meso- and racemic forms) of (3f) although separated were not assigned. An assignment could have been made on the basis of the n.m.r. spectra in conditions in which conformational interconversions are frozen on the n.m.r. time-scale.¹⁵ In fact, on the basis of the analysis previously published ¹⁵

+ 1 cal = 4.184 J.

Ketones (lc and f) were also coupled with lithium-TiCl₂ according to the procedure described in ref. 1. The results of such experiments are listed in Table 2. No dramatic differences are found for ketone (1c), whereas for ketone (1f) Li-TiCl₃ coupling greatly increases the amount of the methane derivative.

Financial support of this research by the Italian C.N.R. is gratefully acknowledged.

[1/679 Received, 28th April, 1981]

REFERENCES

¹ J. E. McMurry, M. P. Fleming, K. L. Kees, and L. R. Krepski, J. Org. Chem., 1978, **43**, 3255 and references therein. ² B. Feringa and H. Wynberg, J. Am. Chem. Soc., 1977, **99**,

602

³ R. F. Langler and T. T. Tidwell, Tetrahedron Lett., 1975, 777. ⁴ A. L. Baumstark, E. J. H. Bechera, and M. J. Semigra, Tetrahedron Lett., 1976, 3265.

⁵ P. D. Mollere, K. N. Houk, D. L. Bomse, and T. H. Morton, J. Am. Chem. Soc., 1976, 98, 4732.

⁶ S. Nishida and F. Kataoka, J. Org. Chem., 1978, 43, 1612.
⁷ (a) D. Lenoir, Chem. Ber., 1978, 111, 411; (b) D. Lenoir and P. Lemmen, Chem. Ber., 1980, 113, 3112.

⁸ G. A. Olah in 'Friedel-Crafts and Related Reactions,' Interscience, New York, 1964, vol. III, Part 1.

J. R. C. Light and H. H. Zeiss, J. Organomet. Chem., 1970, 21,

517. ¹⁰ P. E. Verkade, K. S. De Vries, and B. M. Wepster, *Recl. Trav. Chim. Pay-Bas*, 1963, 82, 637.

¹¹ A. J. M. Reuvers, A. Sinnema, F. Van Rautwijk, J. D. Remijuse, and H. Van Bekkum, *Tetrahedron*, 1969, **25**, 4455.

^{*} The coalescence temperatures found for meso- and racemic (3c) are the same, but reversed, as those reported in ref. 11. Probably this is due to a printing mistake. On the other hand, the values of the free energies of activation calculated here using the Gutowsky-Holm¹⁷ approximation are different from those reported in ref. 11; this is due to the different approximation used.

- ¹⁸ Gurutada, J. B. Stothers, and J. D. Talman, Can. J. Chem., 1967, **45**, 731. ¹³ J. H. Cornell, jun., and M. H. Gollis, Org. Synth., 1962, **42**,
- 57. ¹⁴ C. F. Castro and W. C. Kray, jun., J. Am. Chem. Soc., 1963, 85, 2768.
 ¹⁵ P. Finocchiaro, D. Gust, W. D. Hounshell, J. P. Hummel, P. Maravigna, and K. Mislow, J. Am. Chem. Soc., 1976, 98, 4945.

¹⁶ H. D. Beckhaus, K. J. McCullough, H. Fritz, C. Ruchardt, B. Kitschke, H. J. Lindner, D. A. Dougherty, and K. Mislow, *Chem. Ber.*, 1980, **113**, 1867.
¹⁷ H. S. Gutowsky and C. H. Holm, *J. Chem. Phys.*, 1956, **25**, 1980.

1228.